Undercounter Lavatory

FEATURES

- 20-1/2" x 12-3/8"
- Rimless, rectangle design for undercounter installation
- Rear overflow
- Optional CeFiONtect[™] ceramic glaze prevents debris and mold from sticking to ceramic surfaces, leading to fewer chemicals and less water in cleaning
- Vitreous china
- Mounting assembly complete with installation template and mounting screw set for wood countertops
- THU410 is required for marble/granite type counter top installation and must be purchased separately





MODELS

- LT191G
 With CeFiONtect glazing (#01, #03, #11, #12)
- LT191 Without CeFiONtect glazing (#51 only)

COLORS/FINISHES

• #01 Cotton

#03 Bone

#11 Colonial White

#12 Sedona Beige

#51 Ebony (not available with CeFiONtect)

CODES/STANDARDS

- Meets and exceeds ASME A112.19.2/CSA B45.1
- Certifications: IAPMO(cUPC), State of Massachusetts, City of Los Angeles, and others
- Meets ADA guidelines and ANSI A117.1
 requirements when countertop is installed 864mm
 (34") from finished floor and lavatory is installed
 205mm (8-1/8") minimum from front edge.





PRODUCT SPECIFICATION

The undercounter lavatory shall be made of vitreous china. Lavatory shall be 17 "in length and 15 " in width. Product shall be with overflow and lavatory shall include mounting assembly. Lavatory model LT191G shall have CeFiONtect ceramic glaze. Lavatory shall be TOTO Model LT191_____.

Undercounter Lavatory

SPECIFICATIONS

• Waste 1-1/4" O.D.

Size
 Basin
 Warranty
 23-3/4"W x 14-3/8"D
 20-1/2"W x 12-3/8"D
 One Year Limited Warranty

Material Vitreous china

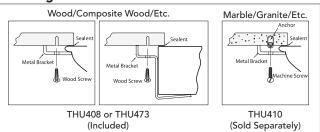
Shipping Weight 24.8 lbs.

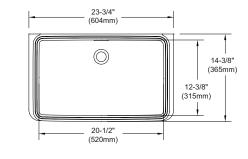
Shipping Dimensions 24-5/8"W x 15-3/8"D

x 7-1/2"H

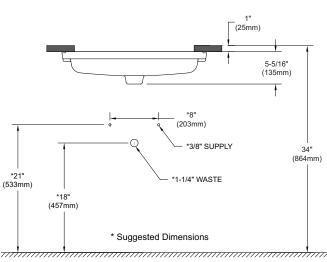
INSTALLATION NOTES

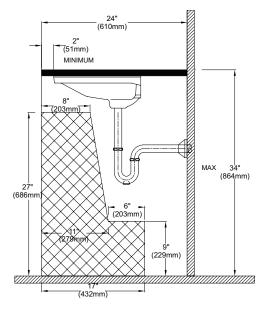
Mounting Hardware





ADA Compliance Check







These dimensions and specifications are subject to change without notice